1 • Standard School Life at Nishikani Junior High School

(1) Involved in Daily Living

Commuting to and going home

- The student entrance to the school will open at 8:00. Please do not go to school before then.
- · 8:10 Bell 8:15 Start of Classes (Preparatory Meeting)
- XIf you have not tidied your bag and been seated by 8:15, you will be considered late.
- · Get to school with plenty of time to prepare and get off to a calm start.
- · Take the designated route for coming to and going home from school. (See attached sheet)
- · When attending school, students must wear either a uniform (blazer) or a jersey. Check your appearance before leaving the house.
 - →For detailed dress code, please refer to the attached sheet or the Daily Life Record Notebook (Hitoridachi).
- · School dismissal time depends on the time of sundown. The time will change each month and will be notified in the school newsletter. Please go straight home without making any detours.
- · Please refrain from driving your own car when picking up or dropping off your child, unless you have a special reason, such as illness. If you do drive your own car, please note that the road from the traffic light in front of Harusato Elementary School through Wakabadai Danchi is a route for high school students coming down from Nishi-Kani Station on bicycles, as well as a commuting route for residents in the complex. Also, the road is very narrow and very dangerous. If possible, please use the road leading into the complex from the intersection where the convenience store is located. When entering the school, please pay attention to the students' arrival and departure from school, stop at the main gate, park on the side of the school lunch center, and avoid driving near the student entrance.

★Let's start the day with a pleasant 「Anticipatory Greeting」 and a smile!

Requests Regarding Student Transportation

On the way from the main gate of Nishikani Junior High School towards Harusato Elementary School, the road is narrow and there is an intersection at the top of a slope, so visibility is not always good. In fact, many Nishikani Junior High School students (both walking and bicycling), as well as Harusato Elementary School students, pass through this section during school hours. For the safety and security of the students, please avoid this road as much as possible when picking up and dropping off students by car.



♦ Absences, Late Coming, and Leave Early

- · Parents should log in by 8:15 a.m. on the 「Suguru」 website
- · The school will contact you if a student must leave early due to illness or other reasons. (Please clarify your contact information (cell phone, work place, etc.) in case of emergency. ⇒Household Situation Survey Form)
- · If you intend to observe a class such as health and physical education, please write down the reason in the notification column of your daily life record notebook (Hitoridachi) and submit it to your homeroom teacher or subject teacher.

Daily Routine

- At the time of enrollment, we will distribute a daily life record notebook (Hitoridachi) and talk about school life and rules. Parents are also encouraged to read it. We place importance not only on following the rules, but also on making their own judgments and decisions.
- They write their schedule for tomorrow, reflections on the day, and impressions in their daily life record notebooks (Hitoridachi).
- Students may wear uniforms (blazers) or jerseys to come and from going home from school. In addition, for daily routine, they can basically wear comfortable clothes. However, if you come to school in a uniform (blazer) and then change into a jersey, it will be in the classroom. (You may be required to wear a uniform for events, etc.)
- ·During lunch time, please bring 「luncheon mat and mask」 just like in elementary school. Since this is a time when their bodies are growing, we instruct them to keep a well-balanced diet.
- Do not bring any unnecessary items for daily school life and study. Please follow the rules and manners and try to make everyone's life pleasant. If any unnecessary items are found, they will be kept at the school and, as a general rule, parents/guardians are asked to come and pick them up.
 - \rightarrow In particular, please do not bring money, cell phones, smart phones, portable music players, portable game consoles, etc. Please manage these items at home. However, if you need to make an emergency contact, please submit a $\lceil \text{Application for Cell Phone Permit} \rceil$.
- \rightarrow If a student needs to contact their parents for unavoidable reasons, they will use the school phone.

In that case, please bring 10 yen for the telephone usage fee. However, for health management reasons, please contact the school if your child is likely to have an emergency situation while commuting to or going home from school.

♦Year Level Team Homeroom Teacher System

· We will proceed by rotating homeroom teachers within the year level, according to the actual conditions of the year level. As a result of the 2023 school year, many faculty members are involved, making it easier for students to seek advice when they have problems or concerns.

Extracurricular Activities

- · Participation into extracurricular activities is optional
- · Our school has the following extracurricular activities.

Sports related extracurricular activities: Baseball, Soccer, Track and Field, Basketball, Soft Tennis, Volleyball (women) Table tennis, Kendo

Cultural Related Extracurricular Activities: Brass Band

- · In addition to the above extracurricular activities, 「Ekiden Club」 and 「Robocon Club」 are Planning to be organized for a limited period of time. They are participating in the competition as a school representative. (Can be combined with other extracurricular activities.)
- · After entering the school, students attend a briefing session on extracurricular activities, observe extracurricular activities, and are temporarily join to the club, before officially being admitted by the end of April.
- · Weekday activities include school education activities as part of school extracurricular activities, and weekend activities include community club activities. (As of November 2023)
- · After officially joining the extracurricular activities, the extracurricular advisor will inform you of the necessary items for extracurricular activities. Until then, please do not rush to purchase items.

(2) Related to Studies

♦ Class Lesson

- ·Basically, 4 hours in the morning and 2 hours in the afternoon, 6 hours a day. In addition, duration of each lesson is 50 minutes.
- · Under the subject teacher system, a teacher specializing in each subject will teach every hour. Technology and Home Economics are taught by different teachers.

★Lessons are the key to success! Let's do our best in the 6 hours of classes per day!!!

◇Evaluation

- · Subject evaluations are determined based on a comprehensive evaluation of daily class efforts (learning progress, submissions, periodic tests, unit test results, etc.). Each subject homeroom teacher will explain the evaluation perspective.
- · In each of the first and second Semesters, there will be a 「Periodical Test」 (5 subjects: Japanese, Social Studies, Mathematics, Science, and English). The scope of the test is wide, so it is important to study on a daily basis.
- · In addition to periodical tests, unit tests may also be given for each subject area.
- · In addition to periodical tests, students will be given a 「proficiency test」. The results of these tests are used to determine the level of retention and the effectiveness of learning methods, as well as to provide information for further study and career choices.

♦ Home Study

- The most effective way to learn is to do the preparation and review every day. Let's study systematically.
- Engage in self-study every day. Self-study is to be submitted daily.
- · Homeroom teachers and subject homeroom teachers will explain how to do self-study after entering the school. Students are encouraged to learn how to study on their own initiative!

(3) Related to the Educational Counseling System

There are many fun things to do in Junior High School life, but there are also many things to worry about. This is not something that only you experience, it happens to everyone. The best way to solve your problems is not to worry about them alone. Counseling at junior high schools is provided by year level faculty teachers. We will do our best to respond with sincerity. Teachers from other year level are also available for consultation at any time. Please feel free to consult us without worrying about it alone.

Student Guidance Counselor...They can listen to your concerns about bullying, pranks, relationships with peers, relationships with adults, and all other aspects of your life. We will also coordinate with a number of teachers to help you resolve any problems or concerns.

Lead Teachers, Classroom Guidance Teachers, Educational Counseling, School Counselors, School Consultants

· · · They will listen carefully to you, no matter what the issue is.

School counselors are certified clinical psychologists and can provide professional advice.

Career Guidance Advisor · · · They can listen to your concerns about your future career path, higher education, employment, and study.

School Nursing Teachers · · · · They can listen to you about your physical and emotional problems. Subject Teacher · · · · They can advise you on professional matters and learning methods.

Extracurricular Activities Advisor · · · They can advise you on professional matters and extracurricular activities in general.

*For cases that cannot be handled by the school alone (e.g., Internet-related cases, illegal act, abuse, etc.), the school will cooperate with related organizations to respond to such cases.

*Parents are also welcome to consult with us. If you have any questions, please feel free to consult with the Year level faculty as well as the above mentioned Personnel at any time. Of course, you

(4) Related to Bicycle Use ♦ Bicycle Commuting Preference System♦

- · We will listen to your wishes regardless of the distance from the school to your home. The purpose is to make effective use of time in the morning and on the way home from school, and because the rate of bicycle use increases after graduation, junior high school students can apply rules related to traffic safety to their daily lives, such as driving bicycle lesson and practice bicycle riding. Students who can abide by the traffic rules and Nishikani Junior High School rules for commuting to and on the way home will be permitted to commute to school by bicycle. After enrolling, please submit the 「Application for permission to commute to school by bicycle」. However, there are many cars in the streets within the Wakabadai housing complex, making it dangerous to commute by bicycle, so please walk to school in the Wakabadai area.
- · For students other than those who use bicycles on weekdays, a 「Request for Permission to Use a Bicycle for Students Walking distance 」 form will be distributed to them. Those who wish to use bicycles for extracurricular activities or off-campus school activities on weekends and holidays are requested to submit the form.
- · Bicycle use is permitted on the condition that students follow the 5 Rules for Safe Bicycle Use stipulated by the Road Traffic Law and the 「Conditions for Bicycle Commuting to and from returning home from Nishikani Junior High School」 as well as other commitments and rules of the school.

5 Rules for Safe Bicycle Use

- As general rule, bicycles should be in the roadway, except for on the sidewalks.
- · Pedestrians are given priority on the sidewalks, and vehicles should slow down on the roadways.
- Drive on the left side of the road Children should wear helmets (and fasten the chinstrap).
- Obey safety rules (do not ride on the same side of the road, no two people riding, obey traffic signs at intersections, and stop briefly and check before going ahead).

Nishikani Junior High School's Conditions of Use for Commuting to School by Bicycle.

- Must have bicycle insurance. (Mandatory insurance coverage)
- Wear your helmet correctly. (Keep your chinstrap secure and protect yourself)
- · Understand the school route and ride properly.
- Submit a bicycle commuting request form and have a school bicycle sticker affixed (no sticker for use on holidays)
- Please keep your promise to commute to Nishikani Junior High School by bicycle as stated in your daily life record notebook (Hitoridachi).
- *Please follow the instructions on the \[\Gamma Application for Bicycle Permission to Commute to \] School \[\] and park your bicycle in the designated area.
- · If a student fails to follow the rules and guidelines, the school will suspend their commuting to school by bicycle, and if the violation is repeated the school will revoke the student's permission to commute by bicycle as the school is unable to protect the safety of the student.
- · In April, we will hold a 「Bicycle Driver's License Course」 for all students. In addition, 1st year students are scheduled to take a practical training course on how to ride a bicycle, etc. at Kamo Jidosha Gakko (Kamo Driving School).

(5) Related to Choosing a Career Path after 3rd Year

When students reach the 3rd Year of Junior High School, they must decide on their career path after compulsory education. As of today, 3rd Year Junior High School students are taking entrance exams for private senior high schools, preparing to take entrance exams for public senior high schools, and in some cases have even decided to get a job. 6th Graders will be in the same position 3 years from now. You may think that it is too early to think about what you will do after graduating from junior high school before you enter junior high school. However, choosing a career path is not something that you suddenly decide on in your third year of junior high school. All the things you have done up until now and each and every day of your life from now on will have a great influence on your career choice and decision in three years from now. Students can choose their own career path after graduating from junior high school. However, just because you choose it your self does not necessarily mean that you will proceed in that direction. This is because you will also choose your desired career path. There are various ways to be selected, such as the survey form shown below, an academic ability test, and an interview. If you do not meet the criteria to be selected, you will not be able to proceed on that path. Therefore, in order to move on to the career path you desire, it is important to live your life thinking about what will happen three years from now. But it's not difficult. The important thing is to live your life while valuing the 「Nishikani Junior High School Standards of Life'」 written in the materials so far. Let's try our best to do each thing in life, study, relationships with friends, etc.

別記第2号様式(用紙 日本工業規格A4縦型)

初起第1号维式(用紙: 日本產業無株A4額型)

华	- 1.000g			性期:	生年月	日甲戌		F 7	i di	日生
を行 条行	(c) (c) (d)			,	中南 (月	(ià) 年成 作和		F . /	100	2 本業児 本
	2 各 教 科 の 学 晋 の	12 (4	4	- 55	別活	勒	の配	蜂	
10.61	I 報点別学習状況	- 2 - 7 kg	IF IZ	L 活動 状 /	-	学技术新	11	を会議者	+	学校行事
Ĭ.	能点 学年 3年	1年 2	年 3年							
	n m · n m			п вз						
EN IN	思考,则影,食用									
	主体的に学習に集り組む物度				欠	*	Ø	\$5	蜂	
ļ.,.	知 裏 子 技 著			DC/6	9.00	1年		241		341
社会	8 余 · 刊 斯 · 吉 枝			大郎 田井	2					
	主体的に学習に重り離む事度			100000000	-		+		+	
	加 親 ・ 抗 薬			個有						
数字	思考。相断。表有									
Ľ	主律的に学習に高り組む衝皮			6	学	校内外にお	317 6 18	活動の	恕粹	
	加 職 ・ 班 歌	- 5								
雅科	思考·利斯·宏栋			l						
	主体的に学習に靠り取む物後									
	51 R - 21 R									
資産	思考·利斯·吉在			l						
	主体的に学習に思り終む野産									
	h M - B B			l						
美術	思考 - 何 斯 - 克 夜			l						
100	主用的に学習に担り組む事度			Į.						
任	知 華 技 雅		100	3						
維作	5 考、日面、皮柱			7	11	12	- 1	\$	項	
Ħ	主体的に学習に取り取む事度									
技術	知 報			1						
100	思考·利斯·朗顿									
脏	主体的に平常に取り組む事度			記載實際	#15.E					
p.	知 異 一 技 祖									
[25] [26]	さき・日新・古根			上記の記載事項には、調りのないことを証明します。					£+.	
201	主体的に学習二番り取む著度				n	Pil qu		\$	Œ :	
	3 総合的な学習の時間の	EP. 45		学校4						
	3 報告的4子音の時期の	OF No.		100						

2, About Preparation for Enrollment

(1) Textbooks and Learning Supplies

- · Textbooks will be distributed the day after the entrance ceremony.
- ·As soon as it is handed out, you need to write your name, so please bring an oil-based fine black marker (erasable) with you. ·量が多いので、サブバッグがあると便利です。
- · Notebooks, dictionaries, and other study materials needed will be notified by the homeroom teacher of each subject after enrollment.

Depending on the subject, there may be detailed instructions. It is not too late to purchase after listening to the instructions.

There is no need to rush to purchase.

· Generally speaking, stationery with flashy colors or characters on it not allowed. It is also related to senior high school entrance exams, so please be careful when purchasing a new one.

(3) Bicycle for Commuting to School

- · Commuter bicycles must meet the following 7 conditions
 - ① Be insured under the 「Bicycle Liability Insurance」 policy. (Required by Ordinance from R4.10.1.)
 - ② Must be 「compatible stand-up type」
 - ③ Interior color must be 「silver, black, navy blue, white」 etc.
 - ④ Must have a 「Cargo Basket」 attached in the back.
 - ⑤ Must not be a sports type bike such as a mountain bike or drop handlebar.
 - ⑥ NishiKani Junior High School's 「Bicycle Registration Sticker」 must be attached. →Stickers will be issued after submitting the 「Application for Bicycle Permission to Commute to School」

 - *Those who wish to use bicycles for extracurricular activities on holidays or off-campus school activities should also prepare bicycles that meet the above conditions.

(3) Clothing, Personal Belongings, and Personal Appearance *See next page for details.

Junior high school is a time for the students to build themselves up toward becoming <code>[Independent]</code>. Focus your efforts on what you need to focus on now so that you can grow up well and upright. If you feel like you are about to give in to your weak mind, have an adult give you proper guidance. Let's nurture a heart that can be proud of <code>[what's inside of you as a person]</code> rather than things or appearance.

- The school color for the new 1st Year students in 2024 is 「Blue (slippers)」
- ·Uniforms, Jerseys, Slippers, Gym Shoes, Sub-bags, School Bags, etc. are designated by the school
- The school bag is a <u>[black backpack type]</u> designated by the school. (It is used on both shoulders.)
- · Attaching key chains or other accessories to bags is prohibited.
- · Follow the school rules and keep your hair and appearance neat and tidy.
 - (Do not perm, bleach, color, etc., or use hair styling products such as wax. Also, do not wear jewelry such as earrings, rings, etc., or use nail polish, cosmetics, etc.)
- · For those with long hair, tie it up with elastic bands during physical activities such as exercising or extracurricular activities.

(Avoid using flashy hairpins or rubber bands)

*Since 2020, nameplates have been discarded for the protection of personal information, so there is no need to purchase nameplates.

[When it comes to Purchasing]

■For school-designated items, can be purchased at the following retailers

・(株)ワカオ Wakao : 可児市坂戸 50-6 TEL0574-62-0365

Arakawa Nishi Kani ・アラカワ西可児店 : 可児市東帷子 3885 TEL0574-65-0911

*Materials and Prices vary between companies.

Each company decides on materials and prices based on their understanding of our school's needs, but not all companies are able to use the same materials. Each company uses the best materials available, but there are differences in materials and prices.

■ About Gym Shoes

When purchasing a new product, please specify the model shown on the right.

The color of the line is 「Blue」.



Detailed list of Designated School Uniforms **Continued on next page

名称 Name			色 Color	型・注意事項 Type and Remarks	
	School Uniform Pants		Black	Items with the standard clothing mark.	
			Black	With Standard Clothing Mark, Without Tucks	
従 来		Belt	Black	About 2 cm to 3 cm wide	
型の			White	Plain white fabric, short sleeves or long sleeves are	
制	C	utter Shirts		acceptable.	
別X St		atter Simits		Decorated items such as button-downs are not acceptable.	
anda				Wear appropriately for your body size.	
ard l	Si te	Winter	Navy Blue	The two-line collar (white) tie is a regular year-round tie.	
従来型の制服Standard Uniforms	セーラー服Sailor Suit	Winter		It should be about 10 cm from the knot.	
orm	r Sui	Summer	White	The collar color is navy blue. 2 lines on the collar.	
S	☵ 服			Either short-sleeved or long-sleeved is acceptable.	
		Skirt	Navy Blue	Pleated skirt	
				Exercise shoes. Without lines or colors. Shoes that can be	
C	Commutir	ng Shoes	White	used for both physical education and sports.	
				Do not use it by stepping on the heels.	
			Black	Use the one designated by the school. For health reasons, the	
	School	Bag		bag should be carried on both shoulders. A gray sub-bag,	
	Commuter Helmet Veer Level			designated by the school, should be used as an auxiliary bag.	
C				Since the school does not specify, purchase a bicycle helmet.	
				Vear Level Use the one specified	
Slipper			Color	to write your name in black and do not write anything else on	
	Color			it.	
	Socks White			Plain color	
	Rain Coat			In case of rain, bicycles commuters must wear them. Walking	

			commuters may also wear it.		
			Silver	Wear what is designated by the school or use a windbreaker	
TI 10			Every permitted by each extracurricular activities.		
	Thermal Coat				
Н	landcuffs	s/Gloves		Wear a pair of 5-finger handcuffs.	
	Muf	flor	Not Flashy.	Limited to students who commute by walking to school only.	
	IVI UI	nei		(To prevent injury to bicycle commuters)	
	Neck W	armers	Tiasity.		
	Inner	wear			
		Jersey	Green	Wear the school's designated items. Wear what fits your body	
	(top and bottom)		Green	size correctly.	
In-				Wear school-designated attire. Write your name in the	
sc] 内	Summer Shirts		White	designated place.	
がの hool				Either short or long sleeves are fine.	
ln- school attire	Half-pants		Green	Wear the school's designated uniform.	
re	Shoes		White	Same as for commuting shoes.	
	Gymnasium Shoes			Use the one designated by the school. (Year level colors)	
	Swim Wear		Navy Blue		
		Caps/Hat		Something with Cap and not flashy because it is going to be	
				used in physical education activities.	
			Unscented	When using it, use it in a place where it will not bother	
		Antiperspirant		others, such as a restroom.	
		Sunscreen		(Because some people are allergic or chemically sensitive to	
				fragrances.)	
Heat St		Ice		Only when commuting to and returning home from school,	
Prever				parasols are permitted. However, only students who walk to	
		Parasol		school are allowed to use parasols.	
		Short-Sleeved		Allow to take off the shirt in order to release the heat inside	
		Shirt		the body.	
				Towels are allowed. Wearing it around the neck is not	
		Towel		permitted as it interferes with safety control and is not	
				appropriate for personal appearance.	

Blazer (New Uniform)

In 2024, you can choose either the previous style or the new style.(All students enrolled in the 2026 school year will wear the new uniforms.)

新制服	Wearing Clothes (Winter Clothes)	 Jacket · Bottoms (slacks, skirts) · one-touch necktie Inside the jacket is a white cutter shirt or polo shirt. *When wearing a tie, a cutter shirt is preferred. 	
N	N Wearing Clothes • Summer Bottoms (Slacks, Skirts)		
e	(Summer	· For summer clothes, wear white cut-shirts or polo shirts. No particular	

W	Clothes)	specification.			
		※A traditional open collar shirt may also be used			
U					
I		Change clothes that are not necessary in the changing room. Wear a white gym shirt			
f	changing clothes	underneath the cutter shirt and shorts under the bottom.			
0		*For physical education activities, either polo shirts or PE shirts are acceptable.			
r	Shoes	Sports shoes with laces, white in color. Can be used for physical education.			
m	Socks	Plain white			
	Skirt length	The knee should be coverable for 3 years. Also, half pants not to be loose from the			
	Skiit leligtii	hems.			

How to dress for daily school life

夏冬共通 Common	go to school						
	and returning	Either Uniform or Jersey (short sleeve shorts, polo shirt) is fine.					
	home						
通		Either Uniform or Jersey (short sleeve shorts, polo shirt) is fine.					
omn	During the Day	**For Physical Education activities, short-sleeved shorts, polo shirts (long/half-					
		sleeved), and Jerseys。					
for both	Examination						
ooth	(Finals /	Wear a Schoo	Wear a School Uniform or a Blazer.				
sun	Proficiency)						
summer	Ceremonies (Opening,					
	Closing,	Completion,	Wear a School Uniform or a Blazer.				
and winter	Graduation, Enrollment)						
nter	Λ 1-1	Basically, no s	pecifics are required. However, it should be adapted according to the				
	Assembly	time and place.					

Sportswear (top and bottom: green jersey) Green
Sportswear (top: V short and long sleeves) white
Polo shirt when wearing a blazer
Half Pants Green
Gymnasium Shoes White & Blue Line
Swimwear Contacted by the Department of Physical Education
※Scheduled to be implemented in 2024 (as of R5.11)

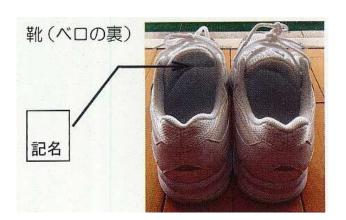
*How to dress

- Do not step on the hem of your jersey or pants.
- * Sportswear (green jerseys) and half pants should not be pulled down.
- * Do not expose your underwear from the hem of your sportswear (green jersey) or uniform.

* Do not take hoods out of sportswear (green jerseys) and do not wear layers of clothing.

*Regarding the name on shoes and slippers

(write carefully in black)





(4) About Mobile Phones and Smartphones

Danger lurks not only in mobile phones (smartphones), but also in portable game consoles, home game consoles, lpods, digital cameras, and everything else connected to the Internet. You may unknowingly break the law or get into life-threatening trouble. Therefore, please think about the following 3 points between parents and children.

① Use of filtering provision

For smartphones and cell phones, filtering services can be added free of charge at the time of purchase. Today, society regulates access to harmful websites and prohibits access to dating sites by law. That is how many young people are involved in crimes or look for a partner themselves for fun or superficial niceties. In addition, there are filtering services that prevent the use of cell phones after a certain amount of time so as to prevent prolonged use. The time to buy is important. Make sure your filtering service reflects your family's commitment.

② If there is insufficient understanding, or concerns, 「don't let them have it」

SNS (social networking services) have become a major problem. Although these tools are convenient and essentially enrich people's lives, they have become a cause of suffering and pursuit of children, and have even led to suicides, murders, sexual crimes, etc., which can take lives and destroy lives. In the world, there is no end to the deep, dark, and progressive crimes such as bullying and hurting people by writing slander and libel against their peers, or leaking or using their personal information without their permission. In schools, we are learning about etiquette when using cell phones and the Internet, but we still do not have enough <code>[knowledge, courtesy, manners, and experience]</code> to be able to use them. If you are going to purchase a mobile phone, please carefully consider the necessity of such a purchase.

3 Making Solid Rules

In order to avoid becoming a involved party to such problems, it is necessary to <code>\underlinetrimes</code> not be submissive to children and to <code>\underlinetrimes</code> supervise and monitor the use of the device by adults (parents). On the other hand, if there is a possibility that you are unable to supervise and watch over them, the safest thing to do is not to allow them to have it. It is also necessary to <code>\underlinetrimes</code> things that have a negative impact. If your family already has or is thinking of purchasing one, please refer to the rules below and discuss them with your child.

- [Rules for Mobile Phone Use Decided by Parents and Children (Example)]
 - · You can only use your mobile phone for ____ minutes per day or until ____ pm
 - Do not bring your mobile phone into your room. Decide where to use it. Charge it in the living room, etc.
 - · Do not exchange numbers or addresses with strangers.
 - · After ____ at night, leave it with the parents.
 - · Do not post photos of yourself, friends, or family members on the Internet without permission.
 - · When posting on blogs, bulletin boards, and social networking sites, be careful with your words. Also, do not write irresponsible posts such as bad mouthing or lying.

*This may lead to criminal acts.

- Do not easily write personal information such as names, addresses, telephone numbers, and e-mail addresses of yourself and your friends.
- · Do not operate while eating or talking to others. (Take care of the person in front of you.)
- · Use filtering provision.
- \cdot Parents should be able to know the status of their children's access to the system at any time. (Passwords, etc., that parents do not know,

Parents, as guardians, have the responsibility and duty to control access to the Internet. They should not allow their children to use the Internet in a manner that could be seen by parents, and they should see to it that their children keep their promises and use the Internet properly.

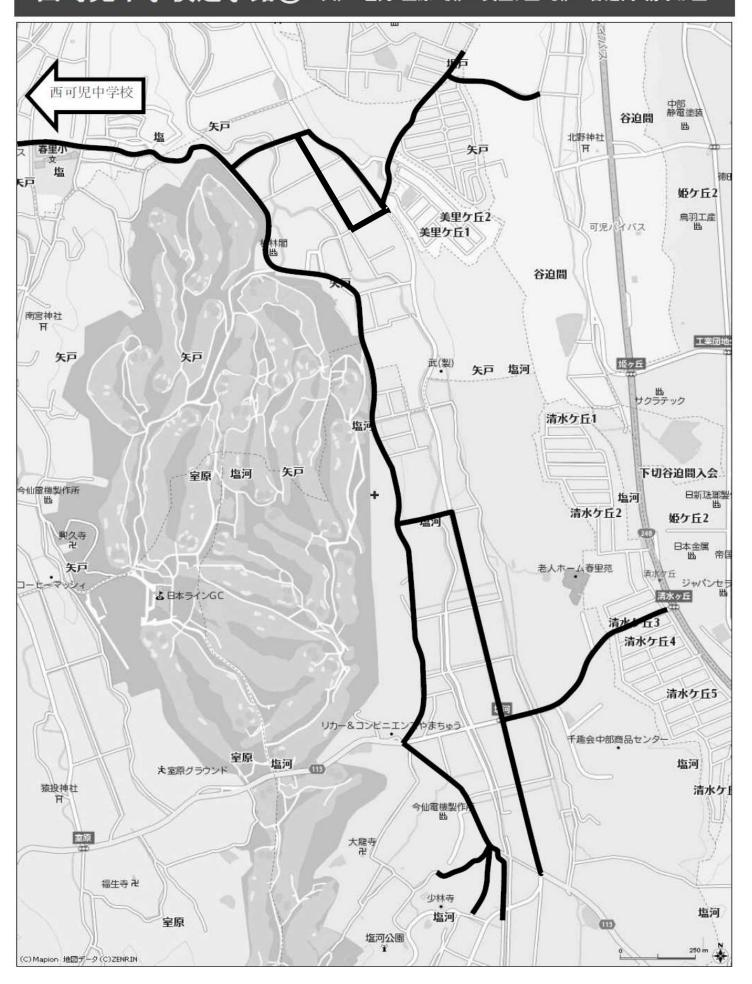
[Important Request]

As long as parents are responsible for letting their children use the device, then it is a basic premise that parents 「can see it」 「can check it out」 and 「can take it away」 at any time. It is necessary to have a strong attitude that will not be persuaded by the child's arguments such as 「privacy」 「I will pay for it with my allowance」 or 「everyone else is doing it」 Perhaps you may clash with your child in the moment. However, in the long run, this interaction between parent and child will protect your child. Thank you for your guidance and oversight.

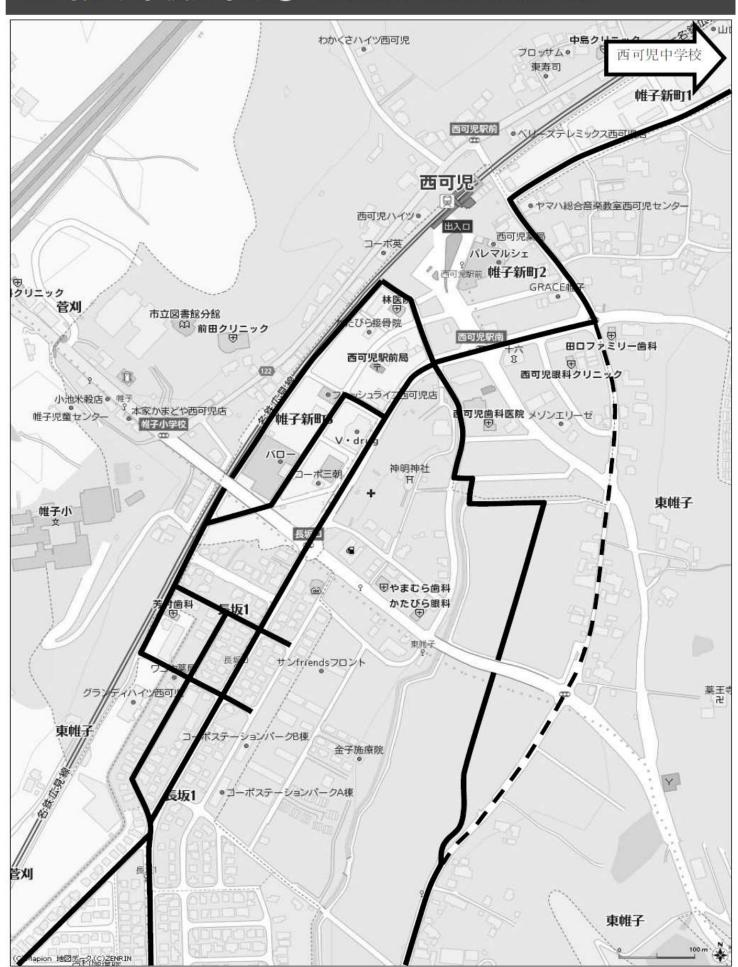
(5) Regarding Tablets Distributed by the Schools

- · As a general rule, the batteries should be taken home to be recharged and ready for use the next day.
- · It is not to be used for any purpose other than study or school activities, such as self-study, report writing, etc.

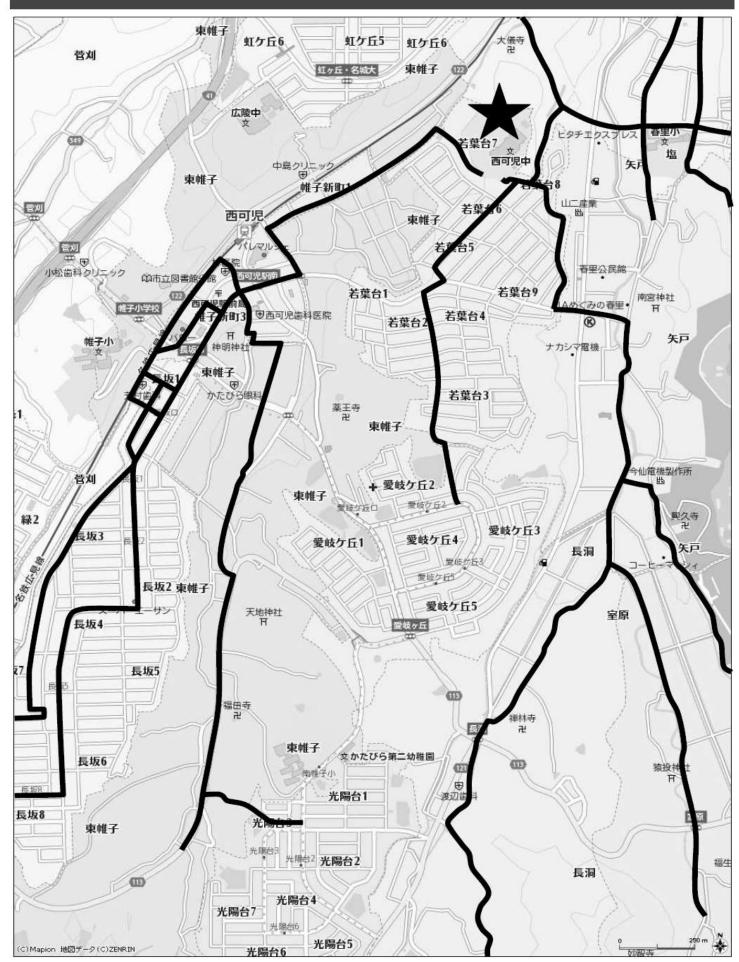
西可児中学校通学路① 矢戸·塩河·室原·坂戸·美里ヶ丘·坂戸·谷迫間·清水が丘



西可児中学校通学路② 西可児駅周辺・長坂・古瀬・光陽台 方面



西可児中学校通学路③ 塩・若葉台・愛岐ヶ丘・長坂・光陽台・古瀬 方面



校外生活の約束

Commitments to Outside School Living

Kamo District Elementary, Junior High and Senior High School Special Group Student Guidance Liaison Council Kamo District PTA Association

* To ensure your health and safety, your teachers, parents, and community members have made the following commitments.

- 1 No one will enter or leave the following areas unless accompanied by a parent or guardian.
 - (1) Game Center (Corner)
 - 2 Coffee House (including comic cafes and Internet cafes)
 - (3) Karaoke Box
 - (4) Cinemas (5) Bowling House (6) Batting Center
 - * From ④ to ⑥, junior high school students are not allowed to enter or leave without their parents' permission.

Elementary School students are not allowed to enter or leave unless accompanied by their parents or guardians.

- 2 Do not gather at supermarkets, department stores, convenience stores, etc. for long periods of time, sit around, or otherwise disturb the store or the people around you.
- 3 Do not stop at the store to drink or eat on the way to or coming home from school.
- 4 Overnight stays at friends' houses or other places are not permitted unless approved by the parents/guardians.
- 5 No going out at night, unless permitted by a parent or guardian. (After 10:00 p.m., students will be subject to custodial supervision.)
- 6 No lending or borrowing of money between friends, and no buying or selling of goods.
- 7 No camping, skiing, snowboarding, swimming, traveling, etc., without a parent or adult to lead.
- 8 Do not ride a bicycle without a helmet.
- When using information devices connected to the Internet (gaming consoles, mobile phones, smartphones, etc.), should make a rules at home and follow them (Parents should take security measures such as filtering on their children's mobile phones, etc.).

- < July 1998 Partially Revised>
- <April 2005 Partially Revised>
- <May 2009 Partially Revised>
- <May 2012 Partially Revised>
- <May 2013 Partially Revised>
- <May, 2016 Partially Revised>